

An Roinn Coimirce Sóisialaí Department of Social Protection



ISSCOP Irish Statistical System Code of Practice

Quarterly Statistical Report

Quarter 1 2024

Published Enquiries 25-04-2024 statsunit@welfare.ie



Background

The quarterly statistical report provides summary information on Income and Expenditure as well as total recipients of the main schemes administered by the Department of Social Protection.

The quarters referenced in this report cover the following periods

	Period
Quarter 1	January 1st - March 31st
Quarter 2	April 1st - June 30th
Quarter 3	July 1st - September 30th
Quarter 4	October 1st - December 31st

These statistics may be subject to revision and should be considered as provisional.

Classifications

The schemes in the report are grouped into programmes according to the social need they address. The programmes and their associated main schemes are set out in the table below.

Programme	Schemes								
Pensions	State Pension Contributory Widow(er)'s Contributory Pension	State Pension Non-Contributory							
Working Age Income Supports	Jobseeker's Benefit Jobseeker's Benefit for the Self employed Maternity Benefit Paternity Benefit Parent's Benefit	Jobseeker's Allowance One Parent Family Payment Widow(er)'s Non-Contributory Pension Pandemic Unemployment Payment							
Illness Disability and Caring	Carer's Benefit Invalidity Pension Illness Benefit	Carer's Allowance Disability Allowance							
Children	Child Benefit Working Family Payment	Back to Work Family Dividend							

Table of Contents

Background	2
Overall Expenditure	3
Programme Expenditure	4
Pensions	5
Working Age Income Supports	6
Illness, Disability, and Caring	7
Children and Supplementary Payments	8
Addition Needs Payment (ANP)	9
Notes	16

Other Statistics issued by the Department of Social Protection

The Department also produces additional statistical reports which can be viewed at www.gov.ie/dsp/statistics

Irish Statistical System Code of Practice (ISSCOP) certification

The quarterly statistical report has been certified as Official Statistics, for more information see here: <u>https://www.isscop.ie/officialstatistics/</u>



Overall Expenditure

Figure 1: Expenditure (€m) by quarter

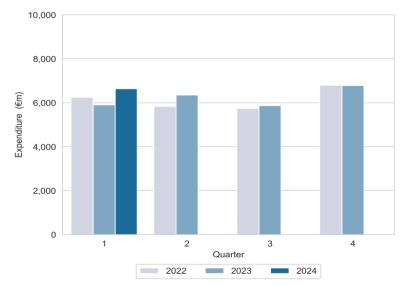
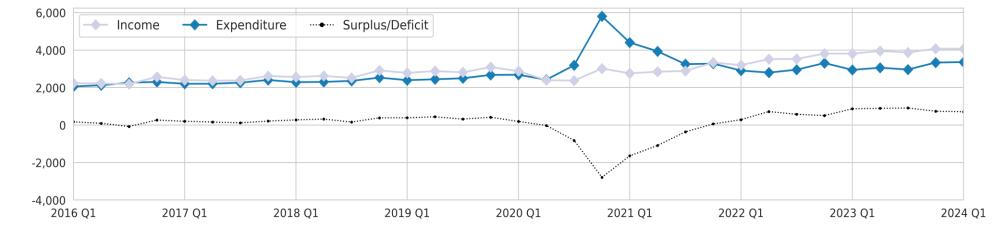


Figure 2: Quarterly Social Insurance Fund Income and Expenditure (€m)

- The overall expenditure of the Department of Social Protection, to end of first Quarter of 2024, was €6.6 billion. This was €736 million, or 12%, more than the same period in 2023.
- Expenditure on Social Assistance schemes between January and March 2024, was an estimated €3.3 billion, an increase of 11% or €319 million compared to the same period in 2023.
- Expenditure on schemes financed from Social Insurance in the first Quarter of 2024 was an estimated €3.4 billion, an increase of €26 million or 14%, compared to the same period in 2023.
- In the first Quarter 2024, the Social Insurance Fund recorded a surplus of €710 million.



3



Programme Expenditure

- Expenditure on Working Age Income Support payments in Q1 2024 was €1.1 billion, an increase of €114 million (12%) compared to the same period in 2023.
- Spending on Working Age Employment Support schemes was recorded at €172 million in the first Quarter of 2024, an increase of €14 million, or 9%, when compared with the first Quarter of 2023.
- Child related payments amounted to €747 million in the first quarter of 2024, resulting in an increase of 6% or €45 million from the same period in 2023.

- Pension payments in the period January to March 2024 of €2.8 billion, showing an increase, of 16% or €386 million, from the same period last year.
- Between January and March 2024, expenditure on Illness, Disability and Carers stood at €1.4 billion. This is an increase of 15%, or €179 million, from the same period in 2023.
- Expenditure on Supplementary & Miscellaneous services stood at €317 million in Q1 2024. This is an increase of 2%, or €5 million, compared with the first Quarter of 2023.

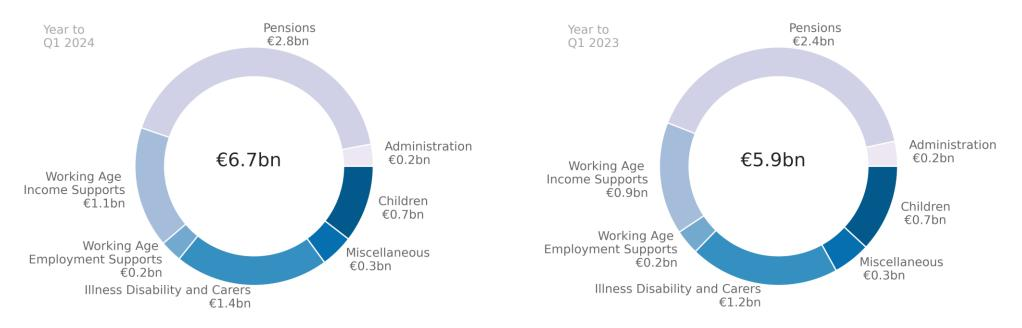


Figure 3: Expenditure to date by Social Protection Programme (€): This period and same period last year



Pensions

- Some 745,325 people received payments across the main Pension schemes in Quarter 1 2024, a year-on-year increase of 4% (25,326) compared to Quarter 1 2023.
- The main increase in pension related payments occurred for the State Pension Contributory (SPC) scheme, which recorded a 5% year-on-year growth in recipients, from 493,225 to 515,715.

800,000 700,000 600,000 500,000 400,000 300,000 200,000 100,000 0 2020Q1 2021Q1 2022Q1 2023Q1 2024Q1 SPC SPNC WCP

• Across the schemes the average weekly payment was €301 for SPC, €281 for SPNC, and €314 for WCP.

• 59% of people on the SPC were male, while females accounted for 59% of SPNC recipients and 84% of WCP recipients.

Figure 5: Pension recipients this quarter by sex and by scheme

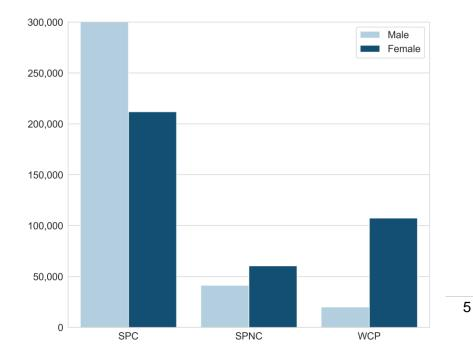


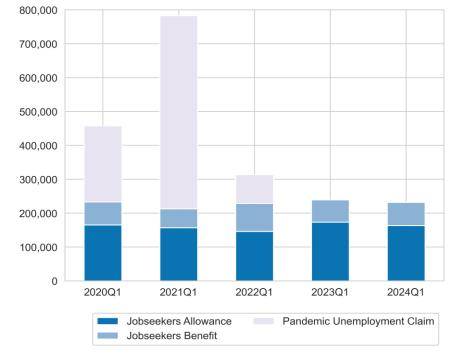
Figure 4: Pension recipients by year and by scheme



Working Age Income Supports

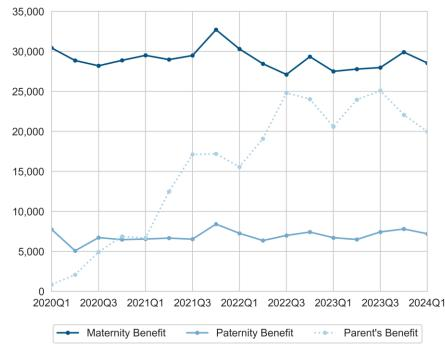
- A total of 163,871 people received Jobseeker's Allowance in the first Quarter of 2024. This is a reduction of 9,768, or 6%, compared to Q1 2023.
- The total number of people in receipt of Jobseeker's Benefit across Quarter 1 2024 was 68,340, an increase from 63,445 or 8%, in the fourth Quarter of 2023. This is also an annual increase of 4% or 2,469 on Quarter 1 2023.





- Jobseeker's Benefit (Self-Employed) recipients stood at 1,097 in the first Quarter of 2024, a decrease of 12%, when compared with the same period in 2023. This follows an increase of 7% from Quarter 4 2023.
- There were 28,545 recipients of Maternity Benefit and 7,198 recipients of Paternity Benefit in the first quarter of 2024. 19,983 people received payments from the Parent's Benefit scheme, a decrease of 9% on the previous quarter, and down 3% compared to Q1 2023.

Figure 7: Maternity, Paternity, and Parent's Benefit recipients





Illness, Disability, and Caring

- The number of people paid Illness Benefit in Quarter 1 2024 was 110,929, a reduction of 8% from the previous Quarter, and also down by 11,592, or 9%, when compared to Quarter 1 2023.
- In the period January to March 2024, there were 58,437 recipients of Invalidity Pension, an increase of 526, or 1% from the previous Quarter. This is also an annual increase of 602 or 1% on the same quarter in 2023.

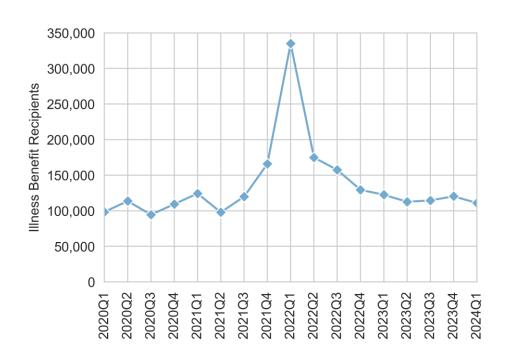
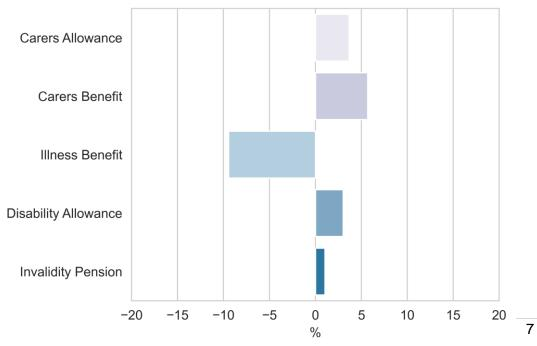


Figure 8: Trends in recipient numbers – Illness Benefit

- There were 165,930 people in receipt of Disability Allowance in the first Quarter of 2024, an increase of 3% (4,857) on the year before. The average weekly payment received on this scheme was €275.
- The total number of people receiving Carer's payments in Quarter 1 2024 was 103,354, a rise of 3,728, or 4% from Quarter 1 2023. On average, Carer's Allowance recipients received a payment of €240, while Carer's Benefit recipients received a payment of €309.



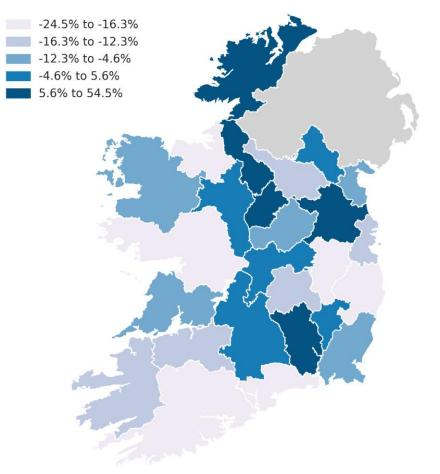




Children and Supplementary Payments

- In the last quarter, a total of 663,726 families received Child Benefit payments, an increase of 6,193, or 1%, compared to Quarter 1 2023.
- Around 98% (653,313) of recipients of Child Benefit were female, while 2% (10,413) were male.
- The number of people in receipt of the Back to Work Family Dividend fell by 478, or 16%, from Q1 2023 and stood at 2,559 in Q1 2024. The average payment for this scheme was €80.
- The number of recipients of Rent Supplement in Quarter 1 2024 totalled 8,156, a 14% decrease (-1,333) compared to the first Quarter of 2023.
- There were 278,100 people receiving direct payments from the Household Benefits Package ^[1] in the quarter, representing a year-on-year increase of 21,172 or 8%.
- When recipients who had their payment directed to their utility provider and recipients of a free TV Licence only are included, there were 530,633 unique recipients of Household Benefits at the end of March 2024. This is an increase of 1,103, or 0.2%, when compared with the 529,530 recipients at the end of December 2023.

Figure 10: Annual change (%) in Rent Supplement recipients by county





Addition Needs Payment (ANP)

- A total of 21,708 ANPs were awarded in the first Quarter of 2024. This is a reduction of 10% (2,494) from Q4 2023, and a decrease of 9% (2,043) compared to Q1 2023.
- Looking at broad ANP category, General recorded a quarteron-quarter percentage increase in awarded claims, increasing by 4% from 5,589 in Q4 2023 to 5,841 in Q1 2024.



- The broad ANP category with the greatest number of awarded claims in the period January to March 2024 was Clothing (8,397), followed by General (5,841) and Housing (5,284). Combined, these three ANP groups account for 90% of all awarded ANP claims in this period.
- Year-to-date ANP expenditure amounted to €20.65 million.
 Housing accounted for over 69% of total ANP expenditure.

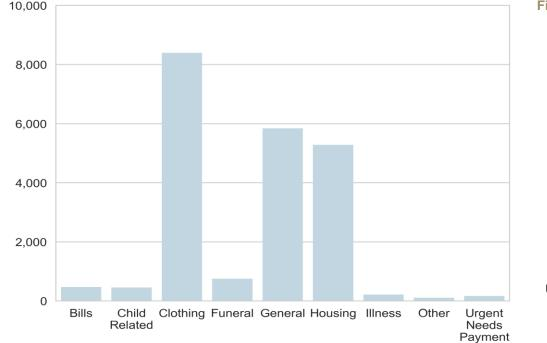


Figure 12 ANP awarded claims year-on-year percentage change.

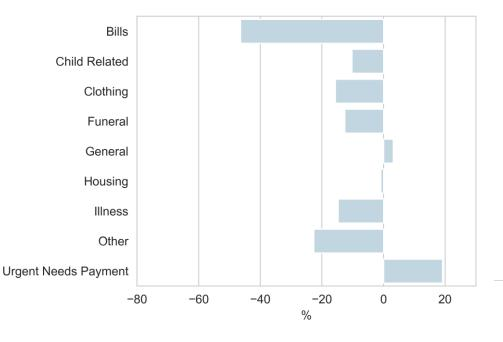




Table 1 Estimated Income and Expenditure in the Department of Social Protection (€m)

	Quarterly										Yea	r to Date		
	Q1 2022	Q2 2022	Q3 2022	Q4 2022	Q1 2023	Q2 2023	Q3 2023	Q4 2023	Q1 2024	Jan-Mar 2022	Jan-Mar 2023	Jan-Mar 2024	Change (2024 v 2023)	% Change (2024 v 2023)
Funding Basis														
Social Assistance Expenditure (Vote 37) ^(a)	3,342	3,034	2,783	3,490	2,960	3,296	2,908	3,453	3,279	3,342	2,960	3,279	319	11
Social Insurance Fund Expenditure ^(b)	2,908	2,801	2,956	3,311	2,946	3,060	2,966	3,337	3,362	2,908	2,946	3,362	416	14
Social Insurance Fund Income ^(c)	3,198	3,522	3,531	3,817	3,813	3,954	3,876	4,076	4,073	3,198	3,813	4,073	260	7
Social Insurance Fund Deficit/Surplus ^(c-b)	289 0	721 0	575 0	507 0	867 0	894 0	910 0	739 0	710 0	289 0	867	710 0	-157	-18 0
Exchequer Subvention	0	Ū	0	Ū	Ū	Ū	0	Ū	0	0	0	0	0	0
Social Protection Programme														
Pensions	2,070	2,243	2,438	2,686	2,395	2,582	2,449	2,716	2,781	2,070	2,395	2,781	386	16
Working Age Income Supports	988	880	914	985	937	958	952	996	1,051	988	937	1,051	114	12
Working Age Employment Supports	809	306	144	180	158	156	145	163	172	809	158	172	14	9
Illness, Disability and Carers	1,233	1,420	1,181	1,491	1,225	1,558	1,244	1,489	1,404	1,233	1,225	1,404	179	15
Children	660	627	713	855	702	789	721	850	747	660	702	747	45	6
Supplementary & Miscellaneous	333	190	167	411	312	148	187	390	317	333	312	317	5	2
Administration	158	168	177	193	177	165	175	186	170	158	177	170	-7	-4
Total Expenditure ^(a+b)	6,250	5,835	5,739	6,801	5,906	6,356	5,873	6,790	6,642	6,250	5,906	6,641	736	12



Table 2 Total Recipients per Quarter and mean payment amount

	Quarter									
	Q1 2022	Q2 2022	Q3 2022	Q4 2022	Q1 2023	Q2 2023	Q3 2023	Q4 2023	Q1 2024	Q1 2024
Pensions										
State Pension Contributory	474,487	479,717	484,822	488,587	493,225	498,681	503,471	510,508	515,715	€301
State Pension Non-Contributory	96,132	96,418	98,331	99,270	99,966	100,238	100,835	101,800	101,972	€281
Widow(er)'s Contributory Pension	125,784	126,149	126,439	126,629	126,898	127,199	127,070	127,487	127,638	€314
Working Age Income Supports Jobseeker's Allowance Jobseeker's Benefit	146,518 82,526	166,809 81,776	171,823 82,229	171,586 67,414	173,639 65,871	173,002 64,821	171,605 71,879	165,904 63,445	163,871 68,340	€269 €248
	146,518	166,809	171,823	171,586	173,639	173,002	171,605	165,904	163,871	€269
Jobseeker's Benefit (Self-Employed)	942	1,323	1,363	1,307	1,242	1,085	1,006	1,022	1,097	€312
Pandemic Unemployment Payment	84,934									-
Maternity Benefit	30,301	28,449	27,108	29,339	27,499	27,785	27,972	29,906	28,545	€280
Paternity Benefit	7,259	6,352	6,992	7,416	6,710	6,486	7,427	7,798	7,198	€285
Parent's Benefit	15,560	19,082	24,806	24,033	20,589	23,955	25,085	22,068	19,983	€283
One Parent Family Payment	42,227	43,897	44,683	45,164	45,625	45,985	46,104	46,325	46,248	€325
Widows Non-Contributory Pension	1,176	1,166	1,155	1,140	1,133	1,133	1,105	1,104	1,094	€241

Note: Quarterly figures do not represent the numbers and values used by the Department when calculating the Outturn/Estimate for schemes. A yearly calculation is applied to incorporate any seasonal changes and/or adjustments that occur throughout the year on various schemes.



Table 2 Total Recipients per Quarter and mean payment amount (continued)

					Quarter					Mean Payment €
	Q1 2022	Q2 2022	Q3 2022	Q4 2022	Q1 2023	Q2 2023	Q3 2023	Q4 2023	Q1 2024	Q1 2024
Illness Disability and Caring										
Carer's Allowance	93,382	93,185	94,000	94,409	95,284	96,071	96,982	98,065	98,765	€240
Carer's Benefit	4,063	3,964	4,165	4,121	4,342	4,533	4,669	4,550	4,589	€309
Disability Allowance	157,837	158,382	159,308	160,134	161,073	162,075	163,310	164,722	165,930	€275
Illness Benefit	335,004	174,876	157,433	129,466	122,521	112,670	114,528	120,350	110,929	€250
Invalidity Pension	59,196	59,015	58,308	57,887	57,835	57,575	57,279	57,911	58,437	€286
Children										
Children	3,249	3,172	3,264	3,225	3,037	2,983	2,861	2,734	2,559	€80
Back to Work Family Dividend Child Benefit	638,000	649,142	646,443	656,074	657,533	661,721	657,132	663,240	663,726	€272
Working Family Payment	50,223	50,103	50,991	51,186	51,336	51,044	50,396	49,569	49,466	€172
Supplementary & Miscellaneous										
Rent Supplement	13,042	11,660	10,669	9,987	9,489	9,064	8,714	8,419	8,156	€206
Household Benefits ^[1]	225,012	233,884	238,279	252,233	256,928	261,195	265,663	274,512	278,100	-

Note: Quarterly figures do not represent the numbers and values used by the Department when calculating the Outturn/Estimate for schemes. A yearly calculation is applied to incorporate any seasonal changes and/or adjustments that occur throughout the year on various schemes.

[1] Includes recipients of cash payments only. Recipients who had payments made directly to their energy supplier as credit against their bills are not included.



Table 3 Total recipients of the main Social Protection schemes, by quarter and sex

	Quarter											
	Q1 2	Q2 2023 Q			2023	Q4 2023		Q1 2	2024			
	Males	Females	Males	Females	Males	Females	Males	Females	Males	Females		
Pensions												
State Pension Contributory	294,003	199,222	296,378	202,303	298,265	205,206	301,599	208,909	303,702	212,013		
State Pension Non-Contributory	40,427	59,539	40,591	59,647	40,902	59,933	41,293	60,507	41,445	60,527		
Widow(er)'s Contributory Pension	19,818	107,080	19,948	107,251	19,946	107,124	20,058	107,429	20,130	107,508		
Working Age Income Supports												
Jobseeker's Allowance	87,987	85,652	87,071	85,931	85,478	86,127	83,691	82,213	83,306	80,565		
Jobseeker's Benefit	33,075	32,796	31,915	32,906	33,020	38,859	32,753	30,692	35,376	32,964		
Jobseeker's Benefit (Self-Employed)	731	511	650	435	572	434	578	444	634	463		
Pandemic Unemployment Payment												
Maternity Benefit		27,499		27,785		27,972		29,906		28,545		
Paternity Benefit	6,682	28	6,455	31	7,387	40	7,767	31	7,168	30		
Parent's Benefit	7,093	13,496	8,245	15,710	9,804	15,281	8,597	13,471	7,466	12,517		
One Parent Family Payment	575	45,050	595	45,390	603	45,501	616	45,709	621	45,627		
Widows Non-Contributory Pension	175	958	176	957	165	940	163	941	154	940		



Table 3 Total recipients of the main Social Protection schemes, by quarter and sex (continued)

An Roinn Coimirce Sóisialaí Department of Social Protection

					Qua	rter				
	Q1 2023		Q2 2023 Q3 20			2023 Q4		2023	Q1 2	2024
	Males	Females	Males	Females	Males	Females	Males	Females	Males	Females
Illness Disability and Caring										
Carer's Allowance	21,594	73,690	21,748	74,323	21,854	75,128	22,092	75,973	22,259	76,506
Carer's Benefit	724	3,618	768	3,765	780	3,889	775	3,775	796	3,793
Disability Allowance	89,201	71,872	89,633	72,442	90,143	73,167	90,734	73,988	91,271	74,659
Illness Benefit	44,169	78,352	41,138	71,532	42,942	71,586	43,957	76,393	41,177	69,752
Invalidity Pension	23,385	34,450	23,213	34,362	22,969	34,310	22,860	35,051	23,034	35,403
Children	1									
Back to Work Family Dividend	765	2,272	735	2,248	664	2,197	578	2,156	509	2,050
Child Benefit	10,113	647,420	10,508	651,213	10,291	646,841	10,624	652,616	10,413	653,313
Working Family Payment	16,248	35,088	16,007	35,037	15,801	34,595	15,289	34,280	15,232	34,234
Supplementary & Miscellaneous										
Rent Supplement	4,739	4,750	4,543	4,521	4,337	4,377	4,165	4,254	4,037	4,119
Household Benefits ^[1]	129,463	127,465	131,138	130,057	133,026	132,637	137,144	137,368	139,217	138,883

[1] Includes recipients of cash payments only. Recipients who had payments made directly to their energy supplier as credit against their bills are not included.



1

Table 4 Additional Needs Payments, by quarter

	Quarter											
	Q3 2022	Q4 2022	Q1 2023	Q2 2023	Q3 2023	Q4 2023	Q1 2024					
Awarded	29,266	31,079	23,751	21,428	22,956	24,202	21,708					
Rejected	11,268	19,795	13,030	13,593	16,458	16,711	14,193					
Withdrawn	781	978	737	363	1,203	1,315	1,032					
Pending	-	8,041	6,383	8,681	8,127	5,503	5,494					

Table 5 Awarded claims by broad ANP category, by quarter

Quarter											
	Q3 2022 Q4 2023 Q1 2023 Q2 2023 Q3 2023 Q4 2023 Q1 2024										
Bills	1,236	885	883	1,088	1,051	759	473	0.36			
Child Related	555	511	508	539	603	533	456	0.10			
Clothing	13,213	13,921	9,955	8,709	10,509	10,039	8,397	1.06			
Funeral	578	686	864	717	616	680	756	2.57			
General	6,649	7,810	5,663	4,723	4,495	5,589	5,841	1.73			
Housing	6,296	6,458	5,331	5,161	5,207	5,964	5,284	14.29			
Illness	302	280	258	271	283	254	220	0.04			
Other	205	334	146	94	99	258	113	0.05			
Urgent Needs Payment	232	194	141	124	91	126	168	0.45			
Total	29,266	31,079	23,749	21,426	22,954	24,202	21,708	20.65			

Note that expenditure figures are based on estimates. These figures exclude supplements awarded prior to 2022. These figures are provisional and subject to revision.

Note that the figures provided for claims awarded, disallowed or withdrawn are by the date these actions were recorded on the Department's systems and will include claims registered in previous periods.



Notes

Methodology and quality considerations

The expenditure details in this report are based on estimates. The finalised expenditure information can be viewed in the latest Appropriation Accounts for Vote 37¹, or the latest Annual Statistics Report². Note that the estimated expenditure figures in this report may not add up exactly due to rounding.

When comparing to a previous quarter or previous year, the comparison can sometimes be impacted by the number of pay days that fall in a particular quarter. This may account for skews in expenditure and/or recipient totals in certain quarter periods.

The recipient totals were extracted from the Department's administrative systems and include people who were issued at least one payment for a particular scheme in a given quarter. In the majority of cases the date in which the payment was made reflects the entitlement period, i.e., when the payment was issued the recipient's claim was open. However, payments can be issued in respect to different entitlement periods (arrears payments). The figures produced in this report are calculated with reference to the date the payment was issued and are therefore inclusive of arrears payments. Note that a person can be in receipt of payment for more than one scheme.

The recipient figures quoted in the Annual Statistics report are not directly comparable to the numbers shown in this publication. The Annual Statistics report counts only those awarded and in receipt of payment at a point in time (December 31st) to ensure comparability with a series of statistical reports dating back to 1983.

Glossary of Terms

Recipient: A person receiving at least one Social Welfare payment in a given quarter period.

Social Assistance: payments funded from voted expenditure, which cover people who do not have sufficient PRSI contributions to qualify for the equivalent social insurance payments, or where entitlement to the social insurance payment has expired. These payments are typically means-tested.

Social Insurance Fund: a current account and an investment account managed by the Minister for Social Protection and the Minister for Finance, respectively. The current account consists of monies collected from people in employment, selfemployment, and employer contributions. This money is then used to fund social insurance payments.

Open Data

Each report in this series will be available in formats consistent with the Open Data Technical Framework³. Any open data produced by the Department will be accessed through the National Open Data portal at: <u>https://data.gov.ie/</u>

Revisions

Revisions may occur as a result of changes in methodology, an update to a series or errors in the original data. Any significant revisions will be footnoted in the report and will describe the reason for the change and its impact on comparability (. i.e., with other schemes or over time).

3. Available at: <u>https://data.gov.ie/pages/opendatatechnicalframework</u>

^{1.} Published by the Office of the Comptroller and Auditor General at: <u>https://www.audit.gov.ie/en/find-report/</u>

^{2.} Available at: https://www.gov.ie/en/organisation-information/4be67-social-welfare-statistics/