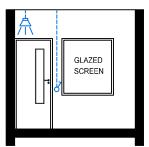
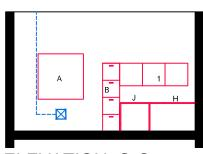


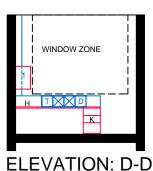
ELEVATION: A-A



ELEVATION: B-B



ELEVATION: C-C



ELEVATION A-A (B)- ELEVATION C-C **PLAN**

Dado trunking shall feed from above in ground floor situations and from ceiling void below if room is located on upper floors.

- Thermostatic Radiator Valve (TRV) to be fitted to radiator.
- Blinds to be provided

desk/worktop height.

Minimum room width of 3200 mm to allow access for all

Chaplain, Home School Liaison Office.

FIXED FURNITURE		Quantity	Code
1	High level shelving unit - 600mm high	01	HL6
LC	OOSE FURNITURE	Quantity	Code
Α	Pinboard - 1200x1200	01	PB
В	4 Drawer Cabinet	01	FC1
F	Circular discussion table - 900 diameter.	01	DT/900
G	Office Swivel Chair	01	S3
Н	Free standing workstation - 760mm high x 1800/1200mm wide	01	PWS
J	Worktop extension: 800x600x760mm high - as shown	01	WSE
K	Desk height pedestal unit 450x800x760mm high	01	PED
1	Visitor Upholstered Chair	03	S5

TECHNICAL NOTES This document provides guidance in relation to the requirements for a Guidance/

This document should be read in conjunction with with the Technical Guidance Documents (TDGs) as published by the Department of Education & Skills. Final position of network points and associated power outlets shall be above

EQUIPMENT			Code
	None		

BUILDING SERVICES LEGEND		
BUILDING SERVICES ENGINEERING SYMBOLS		levation
Light Switches	۰,	- 6^
Single Switched Socket Outlets	Ā	Ž
Single Switched Socket Outlets (under worktop)	۵	
Cleaner's Socket Outlet (not controlled by isolator)	丛	日
Twin Switched Socket Outlets	Д	×
Water Boiler Point	₩)	₩)
Cooker or Built-in Oven Point	CP	CP
Data Projector Isolating Switch	DP	DP
Single Phase Power Supply	1P I	1P 4
3 Phase Power Point	3P I	3P
Mechanical Ventilation Power Point	MV	MV
Key Operated Isolating Switch on ICT Installation only	40	₩0
Key Operated Isolator/ knockout Button on Electrical Supply	H-O ES	₩ -0
Emergency Knockout Button on Electrical Supply		
Gas Pressure Proving System Control Panel	Pμ	P
Emergency Knockout Button on Gas Supply	G.	G-
PA Loudspeaker	- >>>	₩.
Telephone Point	□	□
Network Point	D	D
Projector Audio Faceplate (PAF)	PAF	PAF
Sub-distribution Board (possible location)	SDB	SDB
Dado Rail Trunking	DADO TRUNKING	DADO TRUNKIN
Dado Trunking (vertical drop/ rise)	DT	DT
Radiator	RADIATOR ZONE	RADIATOR ZON

GENERAL NOTES:

- This drawing is for information and reference only, designers are responsible for co-ordination issues and compliance with Building Regulations.
- Doors shall provide 850 mm clear opening width, except where indicated otherwise.
- Do not scale the drawing. Use figured dimensions only. All dimensions given are in millimetres.
- All room dimensions are "internal dimensions".
- Area = net internal area of the room.
- All elevations are internal room elevations.
- Any discrepancies between this document and other documents shall be reported to the Department.

RT - 027

GUIDANCE/ CHAPLAIN/ HOME SCHOOL LIAISON OFFICE (15 m²)

@ A3

Sept 2011

DRG NO: ISSUE NO: SCALE: 1: 100

01

Planning and Building Unit

AN ROINN OIDEACHAIS AGUS SCILEANNA

